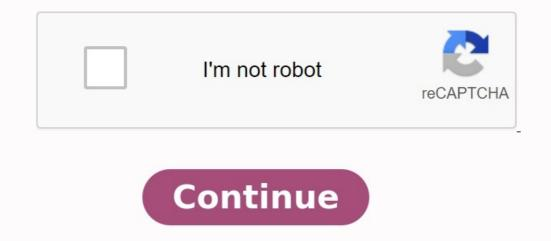
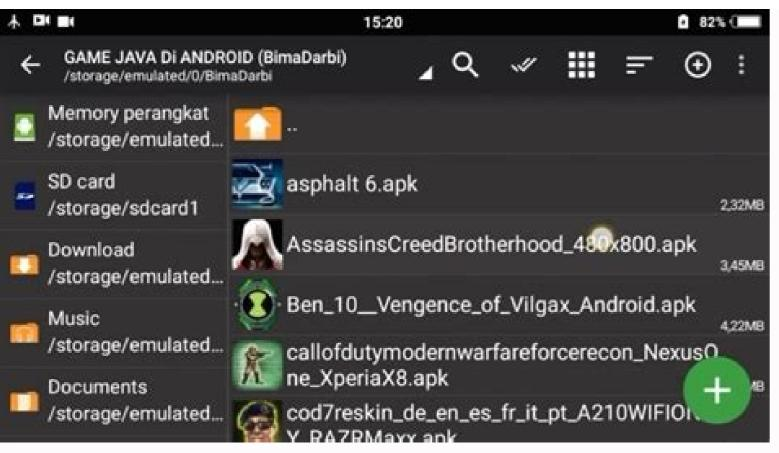
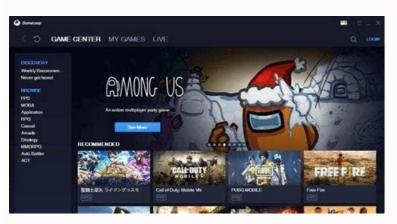
How to play old java games on android













## Old games for android. How to play old android games.

HomeAppshow to play old Java games Tech Smartphone (J2ME) Hub Views - if you work with old phones that were not shiny, you probably played java games or used other composite apps. During the Nokia S40 period. , Sony Ericsson K Series, various small accomplices such as Java games, they cannot remove themselves, Java games have left thick and significant strokes for many people. The games achieved were actively great, but some moods will remain with the past. forever. How can we remember the old Java games in the inconsistent period on the current Android mobile phones? I will present a program in this direction that can play java games android. This device is called J2ME Loader and is a container of Android apps / game testing systems that can run Java programs. How to read how to use the J2ME Loader program to play JABA games on the Android mobile device. Go to the store first, download it or download here. In your opinion, this is a connection. Download games here. After entering and uploading, press the button or +submitted in the lower right corner of the application. After his fruitful institution, he directly enters the Java program Work Climate, such as screen size, angle aspect, whether it is a virtual console, etc., given the individual slopes set by Flash, can be appropriate by default. This Java emulator really works well when playing in the previous Java machine game. As stated in the delivery of the credentials, this test system supports most 2D games and several 3D games (Trinket 3D players don't work). This should be the right solution to remember the experience of the year. It is worth noting that this J2ME boot program is still a side of the project. Basically it is a great fun program to play nostalgic universal games Homeplikacji, how to play old java games old smartphones with Android (J2ME) Display Technology Center - If you have met old phones that were not great, you have certainly played Java games or used other programs containers. , The Sony Ericsson K series, various small participants appreciate Java games, you cannot delete, the Java games have left many people with a thick and important jump. Portable games were unique proactively, but some views will only take place with the past for eternity. How could we remember old Java games for current Android mobile phones in an unexplored period? Likewise, today, I will present an application that can play Java games on Android phones. This device is called J2Me Loader and is a container tester of the Android application that can run the Java Programs. How about how we perceive how to use the J2ME Charging app to run JABA games on a mobile phone with Android. First go to the play store and download it or downlo here. Your franchise has a relationship here. Download the games here. After the implementation and download, press the ADD or Symbol + + button indicated in the lower right corner, at this stage, select the container program that you want to implement and add to the Docuons Manager . Application. Pressing your fertile body directly affecting the Java program implemented to execute. As in this educational exercise, I downloaded the famous Super Mario game and launched it on my mobile phone with Android. The climate of Java's work, such as screen size, proportions or displays a virtual console, etc., determined by individual slopes defined in flash, saves the default when it can work well. : This Java emulator works very well, used to play the old Java Machine game, without problem. According to the presentation of the institution, this test system supports most 2D games and some 3D games (3D games do not work from a Talisman container). They are sure that it is the right decision to remember the feelings of the vear. It is worth focusing on the fact that this J2ME load program is currently programming open source, assuming that you want the source code, you can click here to see if you are ready for this, play a nostalgic versatilityDon't forget the previous Java applications, I accept that it does not discourage you. Thanks to the endless gifts that the law of Moore still gives us, we lead many favorite game systems on a retro phone that is not much larger than half a pack of playing cards, and has never been as easy as today. Many of the most popular consoles of our past, such as NES, Sega Genesis and Playstation, from which you can enjoy wherever you are in the world, thanks to mobile emulators, but starting with the emulators and games were tested with Nexus 7 2013, which contains the Snapdragon S4 Pro 1.5 GHz -Quadricoma processor with 2 GB RAM. Current tablets and phones such as the Samsung Galaxy Note 5 contains much stronger graphics and treatment systems, which means that we can produce a ceiling (for example, the More you can start. With this reservation, it is time to jump on our preferred opportunities to enjoy games that had a game on telephones and tablets with Android. Choose your MyBoy emulator! Game Boy Advance Emulator If we move, we could also start with a system with which you can wipe the buttons of the aircraft seat or the back seat of the family car. Personally, I have hundreds of beautiful memories of the moments when I spent my trust boys before class, at home or when I was waiting for the first driver's license for DMV. Now all these moments can be experienced thanks to Myboy in your pixel -Ruhm! Game Boy Advance Emulator. Found in the paid versions (\$ 4.99 to remove the announcements and save state restrictions), my boy! The emulator works with almost all titles published in the GBA composition, regardless of the borders of the region or the controller configuration. Emulator users may find that some ROMs may have more problems with a smooth race than other (popular games like Golden Sun are extremely polentizing in terms of the compatibility of emulators), they receive the game they want to work on the favorite platform, however It's just a question. Essays and mistakes. My boy! The emulator is located in the Google Play Store under the link here. DS DS, although it is obvious right from the start, are DS games mainlyA great mix of Android devices thanks to the touchscreen compatibility of many of its most exciting games. A drastic DS emulator uses this to its advantage, giving DS lovers the same features they loved on their Nintendo handhelds, and buffing them up with post-cutting graphics that can dramatically improve the textures and models created 11 increased. DS games are classics. Although they are an ideal match, it is recommended that you only run DS games on a device with a screen size of 5.5 inches or larger as a dual screen installation may be too close. That phones can handle anything. Drastra is much better suited to tablets, where both the power of the device and the extra screen real estate can add to the overall experience, which can sometimes even exceed what you would normally get playing a game on the DS itself. However, if you're serious about mobile gaming and emulators, it's recommended that you invest in a game controller cover like GameKlip, which can free up valuable screen real estate and give you the best general idea of what the idea is all about. "Whatever happens on the battlefield. You can find Drastic DS Emulator on Google Play Store in both a free version (limited playtime, no saving, with ads) and \$5.99 with all features included and no time limit to play in any game. Dolphin Yep, the super popular GameCube/Wii emulator is now mobile and better than ever. Related: How to Play Retro Games on NES and SNES on Nintendo Wii" Run by a feverishly enthusiastic group of gamers who just can't let some of their favorite Nintendo games down the road every time they leave their console, Dolphin is a Emulator with which you can easily run any GameCube or Wii games on your tablet In addition to its desktop counterpart, Dolphin also allows you to play online with four people at the same time, which means that you can use your controller for a small multiplayer game. Ideas for Chaos Smash Bros, even if you're finishing up a big conference on the go... Admittedly, the Gamecube's graphics and the breakneck pace of Super Smash Brothers Melee were too much for the Nexus, but video tests showed that the Nvidia Shield's focused Tegra K1 graphics chip coped more than competently with the work, without stuttering and without slipping on the road. You can find Dolphin Emulator 100% free en by clicking onLink included here. Classicboy digs up the graves of some of the most famous gaming systems of the past and crushes them in the same buffet with retro games. Classicboy has nine with PlayStation One, Gameboy Color, NES, Sega Genesis, SNES, Nintendo 64 and even SNK Neogeo for all fighting game fans. The only reason we would recommend Classicboy as a blanket for all games is the news of compatibility issues between some of the most requested ROMs, namely Mario 64 and some Super Nintendo titles. That said, it's still great as a single-track solution for some of our favorite systems and works with both NTSC and PAL games. Classicboy Today may be owned by Google Play Store. Downloading games is fine, once you find the zero you want and install it on your device of choice, it's time to download some games. Related: The best site to download and play classic games to claim copyrighted skirts that might harm their Google Play Store status. Most of the emulators found here do not have built-in client games for download. Instead of building your own library, you should visit third-party vendors like Coolroms, Pozeroms, or Romhustler. You can visit the site from your desktop and load R with the download folder and find the games you want to play. Both methods will give the same result and how you are going to reduce your games to priority. Finally, it has the fact that hundreds of the best retro outdoor games have been remastered as part of the Google Play suite. Titles such as Grand Theft Auto, Final Fantasy and Crazy Taxi have been rebooted and adapted to touch-sensitive surfaces for maximum responsiveness and uninterrupted movement while playing. While many purists may argue that the current breed of consoles is the golden age of gaming, on the other handThese are considerations of what we got in the 1990s and at the beginning of the 21st century. Of course, the beauty of these mobile emulators is that you are limited only by what you can play, with a lot of free memory on your flash drive and the performance of your pocket device. Do you want to play any smash games before the next big match? The dolphin covered you. Mobile emulators are the enemy boredom and give you a chance to finally beat this 100% game at Ocarina, even if you are not at home from your Nintendo 64. Thanks for pictures: Google Play, YouTube/Unlimitate, Flickr/Android Korthon Korthon